

MATERIAL- & FARBÜBERSICHT

KORPUS, FRONTEN & ABSTELLFLÄCHEN

KUNSTHARZ SUPERMATT



522
Bianco Alaska



523
Grigio Efeso



580
Verde Comodoro



581
Blu Fes



524
Grigio Londra



525
Grigio Bromo



526
Nero Ingo



576
Zinco Doha



577
Titanio Doha



541
Bronce Doha



578
Piombo Doha



579
Cacao Orinoco

WOOD



503
Eiche hell



505
Eiche titanium



540
Nussbaum
havana

ABSTELLFLÄCHEN

KERAMIK NEOLITH



926
Arctic white



931
Beton



932
Pietra di luna



933
Pietra di piombo



922
Basalt black



924
Iron corten



925
Iron moss



923
Iron copper



934
Calacatta



964
Retro stone



944
Zaha stone



963
Layla

KERAMIK DEKTON



952
Edora



957
Soke



958
Kira



954
Kelya



941
Domoos




936
Sirius

NATURSTEIN GRANIT



532
Weiss

CORIAN

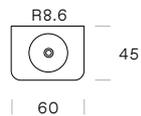
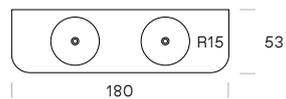
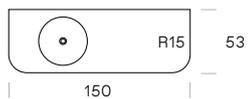
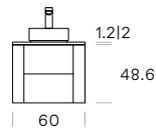
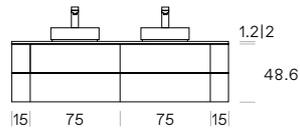
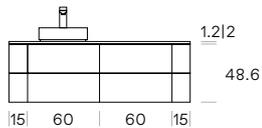
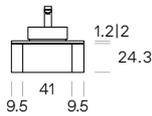
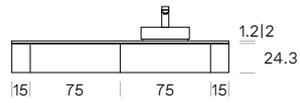
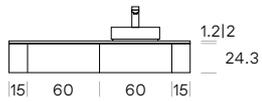
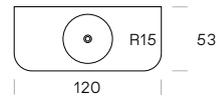
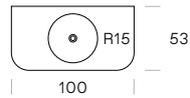
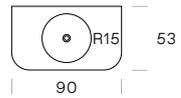
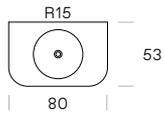
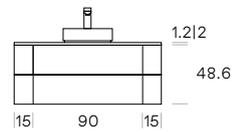
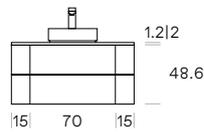
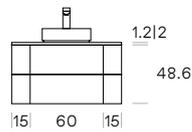
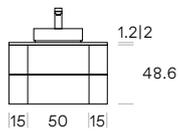
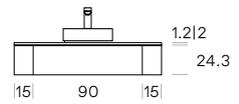
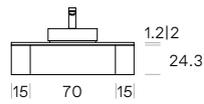
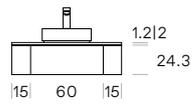
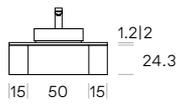


950
Glacier white

RASTERMASSE & TYPENÜBERSICHT

BADMÖBEL & GÄSTEBAD


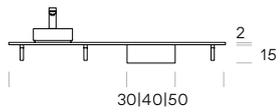
Der grosse Vorteil der Linie Dama sind die praktischen Rastermasse. Damit lassen sich kleine und grosse Bäder flexibel und individuell planen. So findet sich auch immer die passende Kombination von Waschtisch und Möbel.



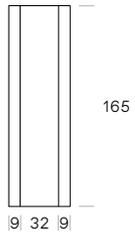
RASTERMASSE & TYPENÜBERSICHT

KONSOLENLÖSUNG

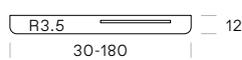
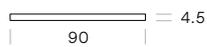
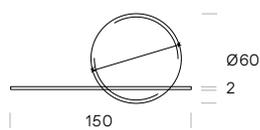
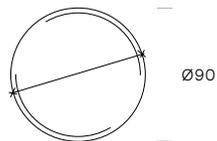
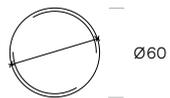
Individualisieren Sie Dama nach Ihren eigenen Vorstellungen. Dank einer Vielfalt an Material- und Farbvarianten und der Diversität an Grössen entsteht Ihr ganz persönliches Bad.



SEITENSCHRANK



LICHTSPIEGEL & WANDTABLAR MIT SPIEGEL



BESONDERHEITEN

INNENLEBEN & SCHUBLADEN

SCHUBLADEN




Schubladensystem mit soft-close Funktion

SEITENAUSZUG



Seitlicher Schubladenauszug mit soft-close Funktion

INNENLEBEN FARBE



Exklusives Schwarz

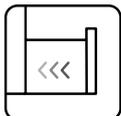
EINTEILUNGSSYSTEM



Schubladeneinteilung in Holz schwarz lackiert

MERKMALE

EIGENSCHAFTEN & ZERTIFIZIERUNGEN



Tip-On-Silent-Technologie



Zwei Jahre Garantie



Massvariabel auf Millimeter



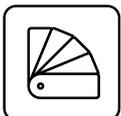
Holz aus nachhaltigem Anbau



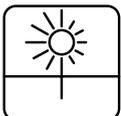
Frei von schädlichen Inhaltsstoffen



Produktion in der Schweiz



Freie Farb- und Materialwahl



Modernste LED Lichttechnologie